

spirax sarco

TI-D218-07

BR Rev.00

M33F ISO Full Bore **Ball Valve API 6D Firesafe API 607 DN50 to DN200 ANSI 150 and ANSI 300**

Description

Produced in accordance with API 6D the M33F ISO full bore two-piece body ball valve with floating ball, has an API 607 firesafe proof design. It is designed for use as an isolating valve, not a control valve and can be used with the majority of industrial fluids on applications, which include steam, condensate, water, oil, gases, and other fluids within its operating range.

The M33F ISO ANSI has as standard an ISO mounting pad in accordance with ISO 5211.

Firesafe design

In normal working conditions, the ball rests against two PDR 0.8 seats ensuring total closure. When the valve is submitted to temperature above the limits the seats can withstand, the seat becomes deformed and renders to extrusion. When the seats have been totally destroyed, the ball will come to rest firmly against the metal seat in the cap, producing a metal-to-metal closing. This secondary seat in the valve cap ensures the valve will operate to international API 607 standards.

Available types

M33F2 ISO	Zinc plated carbon steel body, PDR 0.8 seats (for high temperatures) and ISO mounting.
M33F3 ISO	Stainless steel body, PDR 0.8 seats (for high temperatures) and ISO mounting.

Standards

This product fully complies with the requirements of the European Pressure Equipment Directive 97/23/EC and carries the € mark when so required.

Certification

This product is available with certification to EN 10204 3.1. Note: All certification / inspection requirements must be stated at the time of order placement.

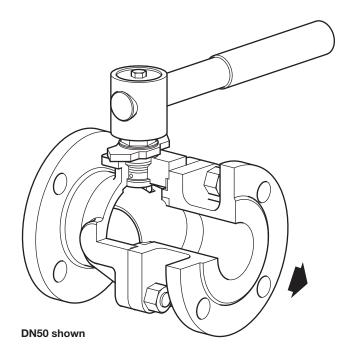
Options

- Hollow ball for DN150 and DN200 sizes Not API 6D rated.
- · Self-venting ball.
- · Ring joint flanges.
- Extended stems to allow full insulation.
- Operation by mechanical or pneumatic actuator BVA300 series
- Operation by pneumatic actuator BVA300 series and mechanical declutchable actuator.
- Lockable handle.
- Materials according to NACE MR 0175.
- · Surge valve.
- Drain plug.

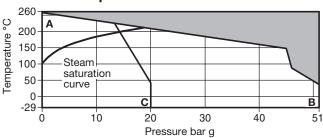
Sizes and pipe connections
DN50, DN65, DN80, DN100, DN150 and DN200.
Standard flange ANSI B 16.5 Class 150 and 300 with face-to-face dimensions according to B 16.10.

Technical data

Flow characteristic	Modified linear
Port	Full bore
Leakage test procedur	re to ISO 5208 (Rate A) / EN 12266-1 (Rate A)
	and BS 5351
Antistatic device	Complies with ISO 7121 and BS 5351



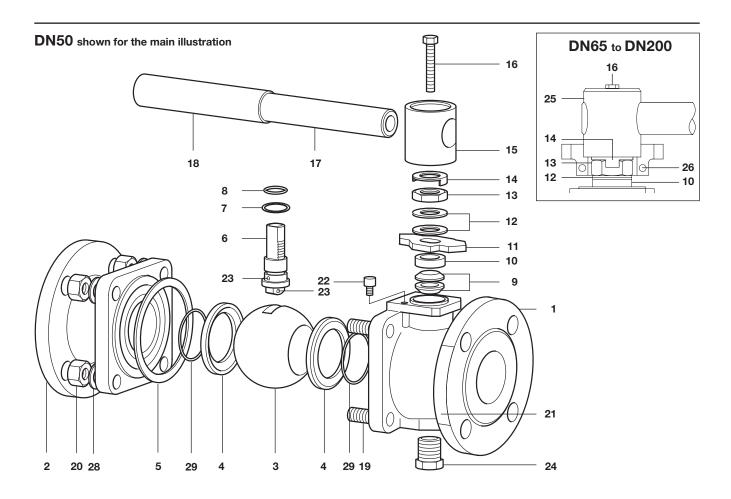
Pressure/temperature limits



The product must not be used in this region.

Flanged ANSI 300. - B

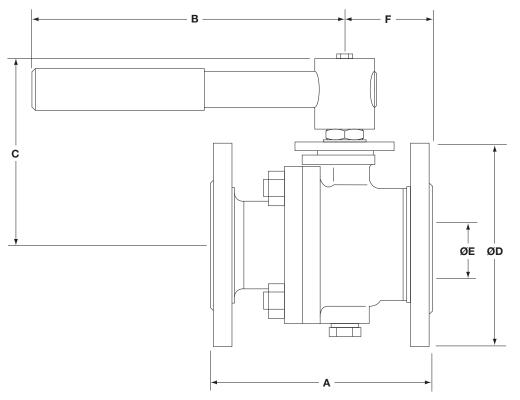
A-C	Flanged ANSI 150.			
Body d		ANSI B 16.34		
PMA	Maximum allowable pressure	ANSI 1	150 2	0 bar g @ 38°C
FIVIA	Maximum allowable pressure	ANSI 3	300 5	1 bar g @ 38°C
TMA	Maximum allowable temperat	ure	2	60°C @ 0 bar g
Minimu	m allowable temperature			-29°C
РМО	Maximum operating pressure for saturated steam service			17.5 bar g
TMO	Maximum operating temperature 260°C @ 0 bar			60°C @ 0 bar g
	m operating temperature			-29°C
Note:	For lower operating tempera	tures c	consul	t Spirax Sarco
ΔΡΜΧ	Maximum differential pressure	e is limi	ted to	the PMO
	ed for a maximum	ANSI 1	150	28.5 bar g
cold hy	draulic test pressure of:	ANSI 3	300	76.5 bar g



Materials

No.	Part		Material			
1	Body	M33F2 ISO	Zinc plated carbon steel	ASTM A 216 WCB		
	Бойу	M33F3 ISO	Stainless steel	ASTM A 351 CF8M		
2	Insert	M33F2 ISO	Zinc plated carbon steel	ASTM A 21 6 WCB		
2	IIISert	M33F3 ISO	Stainless steel	ASTM A 351 CF8M		
3	Solid ball		Stainless steel	AISI 316		
4	Seats		Carbon and graphite R-PTFE	PDR 0.8		
5	Body gasket		Graphoil with metal insert			
6	Stem		Stainless steel	AISI 316 / AISI 420		
7	Lower stem seal		Carbon and graphite R-PTFE			
8	'O' ring		Viton			
9	Upper stem pack	ing	Graphoil			
10	Separator		Zinc plated carbon steel	SAE 1010		
11	Stop plate with in	dicator for DN50	Zinc plated carbon steel SAE 1010			
12	Belleville stem washer		Carbon steel / stainless steel			
13	Gland nut		Carbon steel	SAE 12L14		
14	Locking plate		Stainless steel	AISI 304		
15	Adaptor DN50		Zinc plated SG iron			
16	Screw		Carbon steel	Grade 5		
17	Handle		Zinc plated carbon steel	SAE 1010		
18	Grip		Vinyl (Red)			
19	Stud		Stainless steel	A193-B8		
20	Nut		Stainless steel	A194-8MA		
21	Photochemical na	ame-plate	Stainless steel	AISI 304		
22	Stop screw		Zinc plated carbon steel	SAE 12L14		
23	Antistatic device	ball	Stainless steel AISI 304			
24	Drain plug (optional)		Carbon steel			
25	Adaptor with indicator for DN65 to DN200		Zinc plated SG iron			
26	Stop screw for DN65 to DN200		Carbon steel			
27	Lifting eye (DN20	0 only) - not shown	Zinc plated carbon steel	SAE 1010		
28	Belleville stud wa	sher	Stainless steel			
29	'O' ring		EPDM			

Size	Α	В	С	D	E	F	Weight
DN50	178	275	140	152	50	70	10.8
DN65	190	415	160	178	63	82.5	16.2
DN80	203	515	168	191	74	87	20.0
DN100	229	700	202	229	100	106	35.3
DN150	394	850	283	279	150	197	80.2
DN200	457	950	317	343	201	228	140.0
Flanged AN	ISI 300						
Size	Α	В	С	D	E	F	Weight
DN50	216	275	140	165	50	85.5	14.8
DN65	241	415	160	191	63	90.5	22.8
DN80	283	515	168	210	74	99	30.0
DN100	305	700	202	254	100	122	50.0
DN150	403	850	283	318	150	179	111.2
DN200	502	950	317	381	201	213	185.3



K_v values

DN	50	65	80	100	150	200
Kv	300	430	750	1030	2410	4800

For conversion: $C_V(UK) = K_V \times 0.963$ $C_V(US) = K_V \times 1.156$

Operating torque (N m)

DN	50	65	80	100	150	200
N m	75	120	190	250	720	1150

The torque figures shown are for a valve at maximum operating pressure that is operated frequently. Valves that are subject to long static periods, may require greater break-out torque.

Safety information, installation and maintenance

For full details see the Installation and Maintenance Instructions supplied with the product.

How to order

Specify:	Size	DN50, DN65, DN80, DN100, DN150, DN200
	Model	M33F_ISO
	Body material	2 = Carbon steel
		3 = Stainless steel
	Flanges	ANSI 150 or ANSI 300

Example: 1 off Spirax Sarco DN50 flanged ANSI 150 M33F2 ISO ball valve.

Spare parts

The spare parts available are shown in solid outline. Parts drawn in broken line are not supplied as spares.

Available spares

Seats, body gasket, steam seals, stem 'O' ring and seat 'O' ring set

4, 5, 7, 8, 9, 29

How to order spares

Always order spares by using the description given in the column headed 'Available spares' and state the size and type of ball valve.

Example: 1 - Seats, body gasket, stems seals and stem 'O' ring set for a Spirax Sarco DN80 flanged ANSI M33F2 ISO ball valve

