



TI-D218-03 BR Rev.00

M33V ISO Full Bore Ball Valve API 6D DN50 to DN200 ANSI 150 and ANSI 300

Description

Produced in accordance with API 6D the M33V ISO full bore two-piece body ball valve with floating ball, has been designed for use as an isolating valve, not a control valve, on applications at low temperatures which use natural gas and most of the hydrocarbon fluids in the OPC refinery sites.

The M33V ISO ANSI has as standard an ISO mounting pad in accordance with ISO 5211.

Available types

M33V2 ISO	Zinc plated carbon steel body, PTFE seats and ISO mounting.
M33V3 ISO	Stainless steel body, PTFE seats and ISO mounting.

Standards

This product fully complies with the requirements of the European Pressure Equipment Directive 97/23/EC and carries the (€ mark when so required.

Certification

This product is available with certification to EN 10204 3.1. Note: All certification / inspection requirements must be stated at the time of order placement.

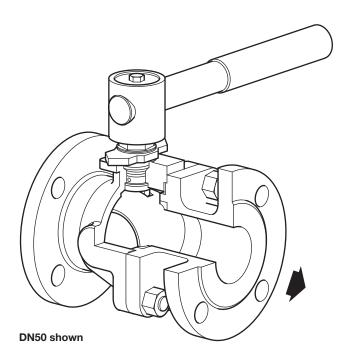
Options

- Hollow ball for DN150 and DN200 sizes Not API 6D rated.
- Self-venting ball.
- Ring joint flanges.
- Extended stems to allow full insulation.
- Operation by mechanical or pneumatic actuator BVA300 series for all sizes.
- Operation by pneumatic actuator BVA300 series and mechanical declutchable actuator.
- · Lockable handle.
- Materials according to NACE MR 0175.
- Surge valve.
- Drain plug.

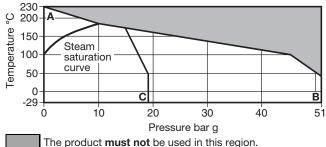
Sizes and pipe connections DN50, DN65, DN80, DN100, DN150 and DN200. Standard flange ANSI B 16.5 Class 150 and 300 with face-to-face dimensions according to B 16.10.

Technical data

Flow characteristic	Modified linear
Port	Full bore
Leakage test procedure t	to ISO 5208 (Rate A) / EN 12266-1 (Rate A)
	and BS 5351
Antistatic device	Complies with ISO 7121 and BS 5351



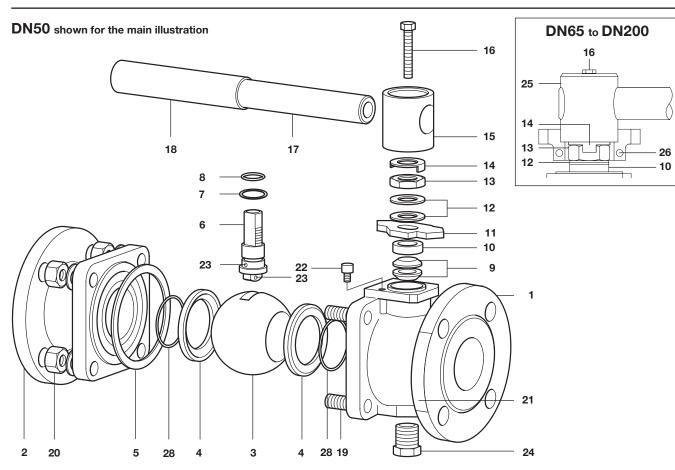
Pressure/temperature limits



	The product must not be use		gion.			
A-B A-C	Flanged ANSI 300. Flanged ANSI 150.					
Body d	esign conditions		ASME B 16.34			
PMA	Maximum allowable process	ANSI 150	19 bar g @ 38°C			
FIVIA	Maximum allowable pressure	ANSI 300	51 bar g @ 45°C			
TMA	Maximum allowable temperat	ture	230°C @ 0 bar g			
Minimu	m allowable temperature		-29°C			
PMO	AO Maximum operating pressure 1 for saturated steam service 1					
TMO	Maximum operating temperat	230°C @ 0 bar g				
	m operating temperature For lower operating tempera	tures cons	-29°C sult Spirax Sarco			
ΔPMX	ΔPMX Maximum differential pressure is limited to the PMO					
	ed for a maximum	28.5 bar g				
cold hy	draulic test pressure of:	ANSI 300	76.5 bar g			

Local regulations may restrict the use of this product to below the conditions quoted.

In the interests of development and improvement of the product, we reserve the right to change the specification without notice.

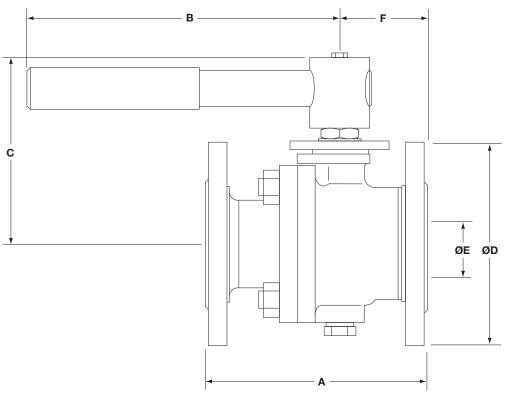


Materials

No.	Part		Material	
1	Body	M33V2 ISO	Zinc plated carbon steel	ASTM A 216 WCB
'	Войу	M33V3 ISO	Stainless steel	ASTM A 351 CF8M
2	Insert	M33V2 ISO	Zinc plated carbon steel	ASTM A 21 6 WCB
2	IIISEIL	M33V3 ISO	Stainless steel	ASTM A 351 CF8M
3	Solid ball		Stainless steel	AISI 316
4	Seats		PTFE	
5	Body gasket		Graphoil with metal insert	
6	Stem		Stainless steel	AISI 316 / AISI 420
7	Lower stem seal		Carbon and graphite R-PTFE	
8	'O' ring		Viton	
9	Upper stem packi	ng	PTFE	
10	Separator		Zinc plated carbon steel	SAE 1010
11	Stop plate with inc	dicator for DN50	Zinc plated carbon steel	SAE 1010
12	Belleville stem wa	sher	Carbon steel / stainless steel	
13	Gland nut		Carbon steel	SAE 12L14
14	Locking plate		Stainless steel	AISI 304
15	Adaptor DN50		Zinc plated SG iron	
16	Screw		Carbon steel	Grade 5
17	Handle		Zinc plated carbon steel	SAE 1010
18	Grip		Vinyl (Orange)	
19	Stud		Carbon steel	A193-B7
20	Nut		Zinc plated carbon steel	A194-2H
21	Photochemical na	ime-plate	Stainless steel	AISI 304
22	Stop screw		Zinc plated carbon steel	SAE 12L14
23	Antistatic device b	ball	Stainless steel	AISI 304
24	Drain plug (option	al)	Carbon steel	
25	Adaptor with indic	ator for DN65 to DN200	Zinc plated SG iron	
26	Stop screw for DN	165 to DN200	Carbon steel	
27	Lifting eye (DN200) only) - not shown	Zinc plated carbon steel	SAE 1010
28	'O' ring		Viton	

Dimensions/weights (approximate) in mm and kg

Flanged AN	ISI 150						
Size	Α	В	С	D	E	F	Weight
DN50	178	275	140	152	50	70	10.8
DN65	190	415	160	178	63	82.5	16.2
DN80	203	515	168	191	74	87	20.0
DN100	229	700	202	229	100	106	35.3
DN150	394	850	283	279	150	197	80.2
DN200	457	950	317	343	201	228	140.0
Flanged AN	ISI 300						
Size	Α	В	С	D	E	F	Weight
DN50	216	275	140	165	50	85.5	14.8
DN65	241	415	160	191	63	90.5	22.8
DN80	283	515	168	210	74	99	30.0
DN100	305	700	202	254	100	122	50.0
DN150	403	850	283	318	150	179	111.2
DN200	502	950	317	381	201	213	185.3



K_v values

DN	50	65	80	100	150	200
Kv	300	430	750	1030	2410	4800
For conversion:	C _V (UK) = K _V x 0.963	C _V (US) = K _V x 1.156				

Operating torque (N m)

	50	65	80	100	150	200
N m	75	120	190	250	720	1 150

The torque figures shown are for a valve at maximum operating pressure that is operated frequently. Valves that are subject to long static periods, may require greater break-out torque.

Safety information, installation and maintenance

For full details see the Installation and Maintenance Instructions supplied with the product.

	Size	DN50, DN65, DN80, DN100, DN150, DN200
Specify:	Model	M33V_ISO
	Body material	2 = Carbon steel
		3 = Stainless steel
	Flanges	ANSI 150 or ANSI 300

Spare parts

The spare parts available are shown in solid outline. Parts drawn in broken line are not supplied as spares.

Available spares

Seats, body gasket, steam seals, stem 'O' ring and seat 'O' ring set	4, 5, 7, 8, 9, 28

How to order spares

Always order spares by using the description given in the column headed 'Available spares' and state the size and type of ball valve. **Example:** 1 - Seats, body gasket, stems seals and stem 'O' ring set for a Spirax Sarco DN80 flanged ANSI M33V2 ISO ball valve

